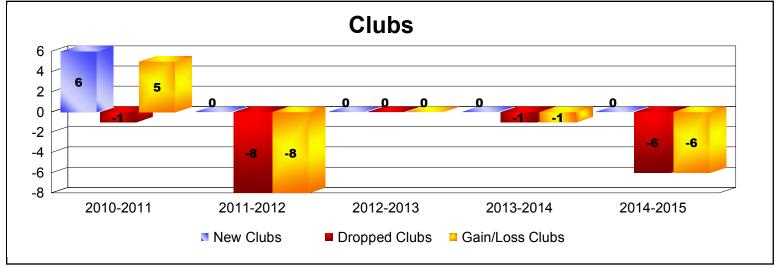
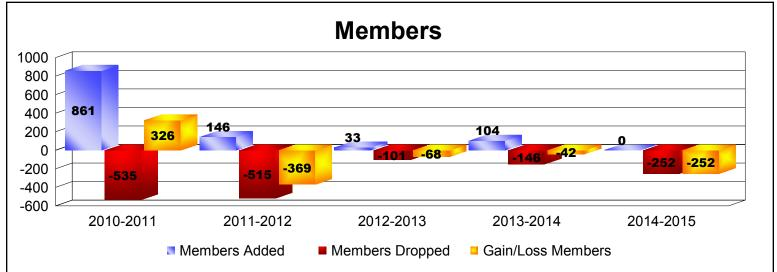
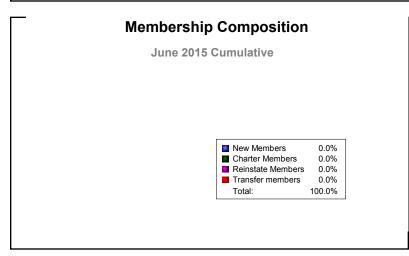
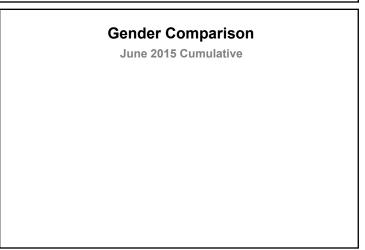
Disbanded DistrictsAs of June 2015 Cumulative

Year	New Clubs	Dropped Clubs	Gain/ Loss Clubs	New Members	Charter Members	Reinstate Members	Transfer Members	Total Member Added	Total Members Dropped	Gain/ Loss Members
2010-2011	6	-1	5	514	346	1	0	861	-535	326
2011-2012	0	-8	-8	15	0	131	0	146	-515	-369
2012-2013	0	0	0	30	1	2	0	33	-101	-68
2013-2014	0	-1	-1	9	16	79	0	104	-146	-42
2014-2015	0	-6	-6	0	0	0	0	0	-252	-252
Average	1	-3	-2	114	73	43	0	229	-310	-81









MBR0065 Page 1 of 1 7/23/2015 9:09:27AM